# **Heterogeneous Sheet Flooring**

Rejuvenations<sup>™</sup> Classics Rejuvenations<sup>™</sup> with Diamond 10° Technology coating

ACCORDING TO EN 15804, ISO 14025 AND ISO 21930

### 150+ Years of Excellence

Our founder, Thomas Armstrong, pioneered the principle "Let the buyer have faith," standing behind his products and giving customers confidence in their purchase.

More than a century later, that philosophy is alive and well in Armstrong Flooring.

We are committed to delivering solutions that reduce the environmental impact of the buildings you create. From product design and raw material selection, to production and delivery, we work to demonstrate continuous improvement to remain as strong and vital as our 150-year heritage.

Armstrong Flooring Heterogeneous Sheet Flooring delivers a combination of sophisticated design and long-lasting performance. It's a no-polish, low-maintenance floor. Diamond 10® Technology coating, available on Rejuvenations™ provides an enhanced level of performance, standing up to commercial demands such as heavy traffic and staining to keep floors beautiful for years to come.

# **Lifecyle Impact Categories**

Cradle to grave environmental impacts for 1  $\rm m^2$  of Heterogeneous Sheet Flooring with Diamond 10 $^\circ$  Technology flooring assuming a 1-year service life.



Primary Energy 226.56 MJ



**Eutrophication Potential**  $4.04E-03 \text{ kg } (PO_4)^{3}-eq.$ 



**Global Warming Potential** 9.71 kg CO<sup>2</sup>-eq.



**Ozone Depletion Potential** 1.58 kg R11-eq.



**Acidification Potential** 0.05 kg SO<sup>2</sup>-eq.



**Photochem Ozone Creation Potential** 0.71 kg O³-eq.

# **Flooring Components:**

Limestone, Polyvinyl Chloride (PVC), DEHT, Titanium Dioxide (white pigments), Calcium Phosphate (stabilizer), Color Pigments





**Armstrong**Flooring

# **Heterogeneous Sheet Flooring**

Rejuvenations<sup>™</sup> Classics Rejuvenations<sup>™</sup> with Diamond 10° Technology coating



ACCORDING TO EN 15804, ISO 14025 AND ISO 21930

FPD-0006

This document is a Type III Environmental Product Declaration by Armstrong Flooring, Inc. that is certified by ASTM as conforming to the requirements of ISO 14025, EN 15804 and ISO 21930 ASTM has assessed that the Life Cycle Assessment (LCA) information fulfills the requirements of ISO 14040 in accordance with the instructions listed in the product category rules cited below. The intent of this document is to further the development of environmentally compatible and sustainable construction methods by providing comprehensive environmental information related to potential impacts in accordance with international standards.

Declaration Number	EPD-0006					
Program Operator	ASTM International - 100 Barr Harl www.astm.org	ASTM International - 100 Barr Harbor Drive, West Conshohocken, PA, 19428, USA www.astm.org				
Manufacturer	Armstrong Flooring, Inc 2500 Co	lumbia Avenue, Lancaster, PA 17603				
Declared Product & Functional Unit	Heterogeneous Sheet Flooring, 1 m	12				
Reference PCR	Part A: PCR for building-related pro Part B: Flooring EPD Requirements	ducts, 2018 [UL Environment], v2.0 September, 2018				
Product Application	Floor covering choice in commerce • Healthcare • Education		Office			
Product Reference Service Life	30 Years					
Markets of Applicability	North America, Asia					
Date of Issue	August 31, 2020					
Date of Validity	5 Years					
EPD Type	Product Specific					
EPD Scope	Cradle to Grave					
Year of Primary Data	2017-2018					
LCA Software & Version	GaBi v8.7.1.30					
LCI Database(s) & Version	GaBi 2017					
LCIA Method	TRACI 2.1					
Verification and Author	zation of the Declaration					
This declaration and the rules or have been examined by an inde verifier in accordance with ISO 1	pendent external	This life cycle assessment was independently verified in accordance with ISO 14044 and the reference PCR by:				
X of Kurt Bearler		X Journal Volin				
Tim Brooke Vice President, Certification	Date August 31, 2020	Tom Goria External Verifier	Date August 31, 2020			

ASTM certification of this EPD is not to be construed as representing aesthetics or any other attributes not specifically addressed, nor should it be construed as an ASTM endorsement of the subject of the EPD or a recommendation for its use. There is no warranty by ASTM, express or implied, as to any finding or other matter in the EPD, or as to any product covered by the EPD. The EPD holder is liable for the information and evidence on which the EPD is based.

Declaration Number

### 2.0 Product Introduction

# 2.1 Company Description

Armstrong Flooring, Inc. (NYSE: AFI) is a global leader in the design and manufacture of innovative flooring solutions that inspire beauty wherever your life happens. Headquartered in Lancaster, Pennsylvania, Armstrong Flooring is a leading manufacturer of resilient products across North America. The company safely and responsibly operates 8 manufacturing facilities globally, working to provide the highest levels of service, quality and innovation to ensure it remains as strong and vital as its 150-year heritage. Learn more ArmstrongFlooring.com.

# 2.2 Product Description

Heterogeneous Sheet Flooring is a multi-layered construction consisting of a clear vinyl wear layer and a printed and reinforced fiberglass inner layer on a solid vinyl backing. Products featuring Diamond 10 Technology coating are protected by a UV-cured, high-performance diamond-infused polyurethane finish, and have an overall embossed texture. Diamond 10 Technology coating provides an enhanced level of performance, standing up to commercial demands such as heavy traffic and staining to keep floors beautiful for years to come. It's a no-polish, low-maintenance floor.

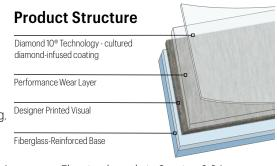
### 2.2.1 Brands

Corlon®, Possibilities®, Rejuvenations™ Classics, Rejuvenations™ with Diamond 10® Technology Coating Rejuvenations™ Restore™ with Diamond 10® Technology Coating

# 2.2.2 Specifications

Homogeneous Sheet Flooring meets or exceeds the performance requirements of ASTM F1303, Standard Specification for Vinyl Sheet Floor Covering With Backing and ISO 10582, Type I, Resilient floor coverings—Homogeneous polyvinyl chloride floor covering.

# Figure 1. Example product structure for Heterogeneous Sheet Flooring with Diamond 10® Technology



# 2.2.3 Product Specific EPD

This EPD Is intended to represent product specific life cycle assessment results for the Armstrong Flooring brands in Section 2.2.1.

# 2.3 Application

Heterogeneous Sheet Flooring is a widely used commercial resilient flooring option and is routinely used with great success in the healthcare and education segments. Properly installed and maintained, Heterogeneous Sheet Flooring provides decades of proven performance across all commercial segments

# 2.4 Declaration of Methodological Framework

The Life Cycle Assessment (LCA) was performed according to ISO 14040 and followed the PCR instructions. The cradle-to-grave LCA encompasses all relevant life cycle stages and modules including raw material production; transport of raw materials to the production facility; manufacturing of flooring; packaging; transportation to job site; use phase; and end of life including disposal or recycling. Detailed information regarding cut-off and allocation procedures are in sections 2.5 and 2.9.

### 2.5 Technical Data

### **Table 1: Heterogeneous Sheet Technical Data**

Table 1 below represents all products presented in this EPD. To determine the average weight, the mass of each Heterogeneous Sheet was used proportionally to determine the overall average value in the chart.

Armstrong Heterogeneous Sheet		Average Value	Unit	Min. Value	Max. Value
Product Thickness		2.0 (0.08")	mm (in.)		
Wear Layer Thickness		0.55 (0.022")	mm (in.)	_	
Product Weight		3300	g/m²	_	_
Product Form	Roll Width	2.0 (6 ft. 7 in.)	m (ft)	20 m	30m
FIUGUCLIUIII	Roll Length				Up to 82 ft. (25 m)

# 2.6 Market Placement / Application Rules

Armstrong Heterogeneous Sheet Flooring meets or exceeds the performance requirements of ASTM F1303, Standard Specification for Vinyl Sheet Floor Covering With Backing and ISO 10582, Type I, Resilient floor coverings – Heterogeneous polyvinyl chloride floor covering. It meets the below performance requirements for the following test methods:

Performance	Test Method	Requirement	Performance vs. Requirement
Wear Layer Composition	Certificate of Compliance	90% binder	Meets
Wear Layer Thickness	ASTM F 410	≥ 0.020 in.	Meets
Total Thickness	ASTM F 386	≥ 0.040 in.	Meets
Residual Indentation	ASTM F 1914	≤ 0.012 in.	Meets
Flexibility	ASTM F 137	1/4 inch mandrel, no cracks or breaks in wear surface	Meets
Resistance to Chemicals	ASTM F 925	No more than slight change in surface dulling, attack or staining	Meets
Resistance to Heat	ASTM F 1514	Max. avg. ΔE ≤ 8	Meets
Resistance Light	ASTM F 1515	Max. avg. ΔE ≤ 8	Meets
Static Load Resistance @ 175 psi	ASTM F 970	Max. avg. ΔE ≤ 8	Meets

# 2.7 Material Composition

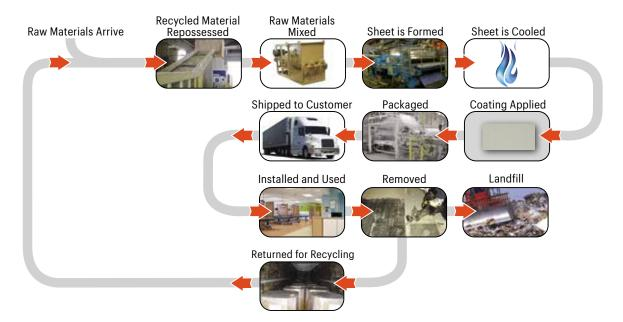
## **Table 3: Material Composition for Heterogeneous Sheet Flooring**

	Quantity (% by weight)					
Material Content	Function	Casrn	Rejuvenations™ Classics	Heterogeneous with Diamond 10® Technology	Availability	
Limestone Flour	Filler	1317-65-3	25-30%	45-50%	Abundant Mineral	Non-Renewable
Glass Fibers	Filler	99439-28-8	1-2%	2-3%	Abundant Mineral	Non-Renewable
Polyvinyl chloride (PVC)	Binder	9002-86-2	45-50%	25-30%	Fossil Limited	Non-Renewable
		9003-22-9	25-50%	Fossil Limited	Non-Renewable	
DEHT	Plasticizer	6422-86-2	15-20%	10-15%	Fossil Limited	Non-Renewable
Epoxidized Soybean Oil (ESBO)	Plasticizer	8013-07-8	0%	1-2%	Bio-Based	Renewable
Zinc Salt	Stabilizers	6865-35-6	0.15%	0.15%	Abundant Mineral	Non-Renewable
Pigments	Colorants	Various	0.15%	1-2%	Abundant Mineral	Non-Renewable

# 2.8 Manufacturing

Heterogeneous Sheet Flooring is primarily used in commercial flooring applications and is comprised of limestone in a vinyl binder matrix. The manufacturing process involves the hot mixing of the raw materials milled and calendared into a hot sheet to which wear layers are applied and fused to the calendared layer. Once cooled the sheet is trimmed and packaged for shipment.

Figure 2: Process for Armstrong Flooring Heterogeneous Sheet



# 2.9 Packaging

Armstrong Heterogeneous Sheet Flooring is rolled and wrapped in craft paper and stored horizontally in re-usable shipping containers. All packaging can be recycled, however, the life cycle assessment model assumed all packaging was landfilled.

## 2.10 Installation

Armstrong Heterogeneous Sheet Flooring must be installed in strict accordance with the Armstrong Flooring Guaranteed Installation Systems manual, F-5061. This comprehensive guide to Armstrong flooring installation provides all the information needed to properly install Armstrong Heterogeneous Sheet Flooring to ensure it will look great and perform exactly as it should. Visit armstrongflooring. com/commercial for more information.

# 2.11 Use Conditions

Recommended maintenance practices are provided in the installation guide and are required as part of the warranty. Warranty details can be found at armstrongflooring.com/commercial. For Heterogeneous Sheet Flooring, the recommended maintenance is representative of medium intensity maintenance, as shown in Table 6. Because maintenance procedures often vary depending on the building owner's maintenance practices, level of use, and traffic conditions, Table 6 provides low, medium and high maintenance scenarios. The low intensity maintenance scenario results in lower environmental impacts. For example, less scrubbing means less water consumption and a lower eutrophication potential.

# 2.12 Reference Service Life & Estimated Building Service Life

Per the PCR, this product has a 30 year reference service life and is intended for a building with a 75-year estimated service life.

# 2.13 Reuse, Recycling & Energy Recovery

Armstrong Heterogeneous (HET) Sheet Flooring can be recycled through the On&On® Recycling Program provided it meet program requirements. See www.armstrongflooring.com/reclaim

# 2.14 Disposal

At the end of life, this product is assumed to be disposed per PCR requirements (UL, 2018) as shown in Table 4. Waste classification is based on the Resource Conservation and Recovery Act. Disposal in municipal landfill or commercial incineration facilities is permissible and should be done in accordance with local, state, and federal regulations.

### Table 4: End of Life Assumptions

Component	Recycled	Landfilled	Incinerated
Product	0%	100%	0%
Paper Packaging	75%	20%	5%

### 2.15 Further Information

Please visit www.armstrongflooring.com/HET for additional information regarding Armstrong Flooring Heterogeneous Sheet Flooring.

### 3.1 Functional Unit

The functional unit for this EPD is 1 m<sup>2</sup> of 2.0 mm Heterogeneous Sheet Flooring for use over 1 year. Flooring System View: In order to understand the complete view of a flooring system, life cycle information is included for the total flooring system based on 1 square meter (m<sup>2</sup>) view. This includes the flooring, adhesives and finishes applied during the use stage.

# 3.2 System Boundaries

The system boundaries studied as part of this life cycle assessment include the following stages which are shown in Table 4:

Production stage – Modules A1 to A3 which include the extraction manufacture and transportation of raw materials, flooring production.

Construction Stage - Modules A4-A5 which include the transportation to job site and installation.

Use Stage – Includes on Modules B2 (Use) and B4 (Replacement) as the other modules B1, B3 and B5-B7 are declared as having zero impact as no repair or refurbishment is expected once the product is installed. The use stage accounts for cleaning of the floor.

End-of-Life - Modules C1-C4 which includes disposal.

Each module includes provisions of all relevant materials, products and energy. Potential impacts and waste are consider in the module in which they occur. Per the PCR, capital goods and infrastructure flows are assumed to not significantly affect LCA results or conclusions and thus are excluded from the analysis.

**Table 5: Construction Works Assessment Information** 

	oducti Stage			ruction age	Havi Refu Prod	ing Zer Irbishn luct is	o Impa nent is Installe	ct as n Expec ed. The	are De o Repa ted On Use Si f the Fl	ir or ce the tage	as	I	End-C Sta		<b>,</b>
Extraction & Upstream Production A1	Transport to Factory A2	Manufacturing A3	Transport to Site A4	Installation A5	Use B1	Maintenance B2	Repair B3	Replacement B4	Refurbishment B5	Operational Energy Use B6	Operational Water Use B7	De-construction / Demolition C1	Transport to waste processing or Disposal C2	Waste Processing C3	Disposal C4
Х	Х	Х	Х	Х		Х		Х							Х

# 3.3 Product for Use Phase (Module B1-B7)

For this study, it was assumed that Heterogeneous Sheet Flooring would last 30 years and therefore would need to be replaced 1.5 times over the building's useful life if properly installed and maintained. The useful life indicated in the PCR for flooring is 75 years. Recommended maintenance practices are provided in the Armstrong Flooring Installation Guide and required as part of the warranty. Warranty details can be found at armstrongflooring.com/commercial. For Heterogeneous Sheet Flooring, the recommended maintenance is representative of medium intensity maintenance, as shown in Table 5. Because maintenance procedures often vary depending on the building owner's maintenance practices, level of use, and traffic conditions, Table 5 provides low, medium and high maintenance scenarios. The low intensity maintenance scenario results in lower environmental impacts. For example, less scrubbing means less water consumption and a lower eutrophication potential.

Table 6: Estimated Maintenance Intensity & Assumptions

Maintenance Schedule	Number of Time	Additional Resource Consumption		
	Low	Medium	High	
Sweep /Dry Mop	260	260	260	None
Damp Mop	26	52	104	Water, pre-diluted cleaner
Scrubbing/Spray Buff	6	12	24	Floor finish, electricity

### 3.4 Units

The PCR require SI units for all LCA results.

# 3.5 Estimations and Assumptions Transportation

Per the PCR (UL, 2018) a distance of 800 km (497 miles) by diesel-powered truck is used to represent the distribution of product to the installation site. For products manufactured outside of the United States, inbound transportation by cargo ship is also included. Additionally, transportation is assumed to be 161 km (100 miles) by diesel-powered truck for the following:

- · Product to Building site
- Installation waste to disposal
- Deconstructed product to end of life destination

### 3.6 Cut-off Rules

Cut-off rules are consistent with PCR (UL, 2018). No known flows were deliberately excluded.

### 3.7 Data Sources

All gate-to-gate, primary foreground data was collected for the flooring manufacturing process. This foreground data was from annual production for the year of 2017. Relevant background data was taken from the database provided in the GaBi 8.7.1.30 software system for life cycle engineering. No data set was over 10 years old. The GaBi database provides the life cycle inventory data for the raw and process materials obtained from the background system.

# 3.8 Data Quality

A variety of tests and checks were performed throughout the project to ensure high quality of the completed LCA. Checks included data verification and triangulation against several sources including published LCA studies. Overall, the data quality is considered to be good to high quality.

**Temporal:** All of the primary data is taken from 12 months of continuous operation in the 2017 calendar year. All secondary data were obtained from the GaBi 2018 databases.

**Geographical:** All primary and secondary data were collected specific to the countries or regions under study. Where country-specific or region-specific data were unavailable, proxy data were used. Geographical representativeness is considered to be high.

**Technological:** All primary and secondary data were modeled to be specific to the technologies or technology mixes under study Where technology-specific data were unavailable, proxy data were used. Technological representativeness is considered to be high.

### 3.9 Period under review

Primary data was collected during 2018. This analysis is intended to represent production in 2017.

### 3.10 Allocation

No co-product or multi-input process allocation occurs in the product system. For reuse, recycling, and recovery allocation, the cut-off allocation approach is adopted in the case of any recycled content, which is assumed to enter the system burden-free. Only environmental impacts from the point of recovery and forward (e.g., collection, sorting, processing, etc.) are considered. With the exception of bio-based packaging waste, product and packaging waste is modeled as being disposed in a landfill rather than incinerated or recycled. Plastic and other construction waste is assumed to be inert in landfills so no system expansion or allocation is necessary as landfill gas is not produced. In the case of biobased packaging waste disposed during installation, landfill gas from the decomposition of this waste is assumed to be collected and used to produce electricity. It is assumed that this recovered energy offsets energy produced by the U.S. average grid.

# 3.11 Comparability and Benchmarking

This EPD compares Rejuvenations™ Classic Heterogeneous Sheet Flooring produced in South Korea with Heterogeneous Sheet Flooring with Diamond 10® Technology coating, which is produced in China. These results are comparable and acceptable according to the PCR and ISO standards, because background datasets, modeling assumptions, and time periods are the same.

# **Life Cycle Assessment Scenarios**

The following information is required by the PCR to be documented.

### Table 7: Transportation to the Building Site (A4)

Name	Value	Unit
Fuel Type	Diesel	_
Liters of Fuel	35	L/100km
Vehicle Type	Truck (trailer)	_
Transportation Distance	800	km
Capacity Utilization (including Empty Runs, Mass Based)	78	%
Gross Density of Products Transported	2.1	kg/m²
Capacity Utilization Volume Factor	1	_

### Table 8: Installation into the building (A5)

Name	Value	Unit
Ancillary Materials	0.37	kg
Electricity Consumption	0.02	MJ
Waste Materials at the Construction Site	0.26	kg

#### Table 9: Reference Service Life

Name	Value	Unit	
Reference Service Life	30	years	

### Table 10: Maintenance (B2)

Name	Value	Unit
Maintenance Process Information (Cite Source)	AFI Maintena	ance Guide
Maintenance Cycle (Reference Service Life)	1560 (weekly)	Cycles/RSL
Maintenance Cycle (Estimated Service Life)	3,900 (weekly)	Cycles/ESL
Net Freshwater Consumption: Municipal Water to POTW	0.11	kg/ESL
Ancillary Materials (Pre-diluted Cleaner)	306.7	L/ESL
Energy Input for Spray Buffing	5.67	kWh/ESL

## Table 11: Replacement (B4)

Name	Value	Unit
Reference Service Life	30	Years
Replacement Cycle	1.5	-
Ancillary Materials (Adhesive)	0.56	kg
Electricity Consumption	0.03	MJ
Waste Materials at the Construction Site	0.39	kg

### Table 12: End of Life (C1-C4)


Name	Description	Value	Unit
Collection Process	Collect Separately	3.3	kg
Disposal	Product or Materials for Final Desposition	3.3	kg

# 4.0 Life Cycle Assessment Results

The results in this EPD represent product specific results for one square meter of Armstrong Flooring products. Caution should be used when trying to compare the results presented in this EPD to other products. Transport to Site (A4) results below reflect transport for products sold in North America (NA), Asia, and Australia.

# **4.1 Life Cycle Assessment Impact Results**

Results for the life cycle assessment are presented in the tables below. The Product Category Rules for Flooring require impacts be calculated for a building life of 75 years. This means that during a 75 year time frame, the floor is manufactured, installed, maintained, and replaced multiple times depending upon the floor's reference service life. The estimated reference service life for Homogeneous Sheet is provided in Table 9. The total 75-year impacts are calculated by adding the values from all of the modules plus 74 times the impact in module B2. Additional, impacts for a 1-year service life including disposal are shown in the tables below.



## Table 13. Impact Assessment Results for 1m<sup>2</sup> of Rejuvenations™ Classics


Rejuvenations™ Classics	TRACI 2.1 Impact Category	Global Warming Air, incl. biogenic carbon	Ozone Depletion Air	Acidification	Eutrophication	Smog Air	Resources, Fossil fuels
75 years	UNITS	kg CO2 eq.	kg CFC 11 eq.	kg SO2 eq.	kg N eq.	kg O3 eq.	MJ
Production	A1-A3	9.78	1.02E-08	2.23E-02	1.40E-03	0.38	30.08
Transport	A4	0.76	-3.31E-15	1.62E-02	6.27E-04	0.32	1.36
Install	A5	0.21	1.56E-09	2.53E-03	4.02E-05	0.01	1.05
Maintain	B2	0.03	1.12E-15	6.88E-05	2.08E-05	0.00	0.05
Replace	В4	16.417	1.76E-08	6.29E-02	3.18E-03	1.092	49.310
Transport	C2	0.067	-3.58E-16	3.21E-04	2.65E-05	0.007	0.126
Disposal	C4	0.130	-6.83E-15	5.97E-04	3.05E-05	0.012	0.261
Recycling	D	0	0	0	0	0	0
Total	75 YEARS	29.881	0.000	0.110	0.007	1.901	85.889
Total	1 YEAR	10.98	1.18E-08	0.042	2.14E-03	0.73	32.92

## Table 14. Impact Assessment Results for 1m<sup>2</sup> of Rejuvenations™ with Diamond 10® Technology

Rejuvenations™ with Diamond 10®	TRACI 2.1 Impact Category	Global Warming Air, incl. biogenic carbon	Ozone Depletion Air	Acidification	Eutrophication	Smog Air	Resources, Fossil fuels
Technology	UNITS	kg CO2 eq.	kg CFC 11 eq.	kg SO2 eq.	kg N eq.	kg O3 eq.	MJ
Production	A1-A3	8.57	1.43E-08	2.58E-02	3.33E-03	0.379	22.24
Transport (NA)	A4	0.72	-3.15E-15	1.54E-02	5.96E-04	0.299	1.30
Transport (Asia)	A4	0.30	-1.61E-15	1.43E-03	1.19E-04	0.03	0.57
Install	A5	0.20	1.48E-09	2.41E-03	3.83E-05	0.011	1.00
Maintain	B2	0.03	1.07E-15	6.55E-05	1.98E-05	1.04E-03	0.05
Replace	B4	14.513	0.000	0.067	0.006	1.062	37.368
Transport	C2	0.064	-3.41E-16	3.05E-04	2.52E-05	0.007	0.120
Disposal	C4	0.124	-6.50E-15	5.68E-04	2.90E-05	0.011	0.248
Recycling	D	0	0	0	0	0	0
Total	75 YEARS (NA)	26.585	3.95E-08	0.116	0.012	1.848	65.810
Total	1 YEAR (NA)	9.71	1.58E-08	0.045	4.04E-03	0.71	24.96

# 4.2. Life Cycle Inventory Results

Tables 15 and 16 provide life cycle inventory results for products included in this EPD. Inventory data are are not included for non-renewable primary energy resources used as raw materials, use of secondary materials (SM), use of renewable secondary fuels (RSF), or use of non-renewable secondary fuels (NRSF) as values for these inventory categories are zero.

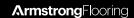


# Table 15. Resources Use for 1 $m^2$ of Rejuvenations<sup>™</sup> Classics

Rejuvenations™ Classics	Resource Use Parameters	Total use of renewable primary energy resources	Renewable primary energy used as energy carrier	Total use of non-renewable primary energy resources	Non-renewable primary energy used as energy carrier	Use of net fresh water resources (FW)
75 years	UNITS	[MJ, LHV]	[MJ, LHV]	[MJ, LHV]	[MJ, LHV]	[m³]
Production	A1-A3	8.31	8.31	258.36	258.36	5.04E-02
Transport	A4	0.16	0.16	10.60	10.60	5.66E-04
Install	<b>A</b> 5	0.03	0.03	8.32	8.32	6.17E-04
Maintain	B2	0.07	0.07	0.64	0.64	-1.05E-03
Replace	B4	13.14	13.14	421.78	421.78	7.63E-02
Transport	C2	0.03	0.03	1.02	1.02	1.13E-04
Disposal	C4	0.16	0.16	2.25	2.25	2.47E-04
Recycling	D	0.00	0.00	0.00	0.00	0.00E+00
Total	75 YEARS (NA)	27.09	27.09	750.10	750.10	0.05
Total	1 YEAR (NA)	8.76	8.76	281.18	281.18	5.08E-02

# Table 16. Resources Use for 1 m² of Rejuvenations™ with Diamond 10® Technology

Rejuvenations™ with Diamond 10®	Resource Use Parameters	Total use of renewable primary energy resources	Renewable primary energy used as energy carrier	Total use of non-renewable primary energy resources	Non-renewable primary energy used as energy carrier	Use of net fresh water resources (FW)
Technology	UNITS	[MJ, LHV]	[MJ, LHV]	[MJ, LHV]	[MJ, LHV]	[m³]
Production	A1-A3	10.95	10.95	204.78	204.78	8.20E-02
Transport (NA)	A4	0.15	0.15	10.04	10.04	5.39E-04
Transport (Asia)	A4	0.13	0.13	4.38	4.38	9.76E-03
Install	A5	0.03	0.03	7.92	7.92	5.87E-04
Maintain	B2	0.07	0.07	0.61	0.61	-1.00E-03
Replace	В4	17.07	17.07	339.83	339.83	1.24E-01
Transport	C2	0.03	0.03	0.97	0.97	1.08E-04
Disposal	C4	0.16	0.16	2.25	2.25	2.35E-04
Recycling	D	0.00	0.00	0.00	0.00	0.00E+00
Total	75 YEARS (NA)	33.39	33.39	611.26	611.26	0.13
Total	1 YEAR (NA)	11.38	11.38	226.56	226.56	0.08



### Table 17. Outflows and Waste Categories for 1 m<sup>2</sup> of Rejuvenations™ Classics

Rejuvenations™ Classics	Outflows and Waste Categories	Hazardous Waste Disposed (HWD)	Non-Hazardous Waste Disposed (NHWD)	High Level Radioac- tive Waste Disposed (HLRW)	Intermediate Low Level Radioactive Waste (ILLRW)	Exported Energy, Electrical
75 years	UNITS	kg	kg	kg	kg	[MJ, LHV]
Production	A1-A3	1.03E-03	1.21E+01	-4.67E-06	-3.70E-03	0
Transport	A4	5.17E-08	2.97E+00	-4.92806E-08	-3.77678E-05	0
Install	<b>A</b> 5	1.75E-08	3.09E+00	-3.54269E-08	-2.79281E-05	1.27E-02
Maintain	B2	1.55E-08	2.97E+00	-7.42481E-08	-5.96764E-05	0
Replace	B4	1.54E-03	4.05E+01	-7.33412E-06	-0.005810232	1.91E-02
Transport	C2	1.49E-08	2.97E+00	-2.77943E-08	-2.17491E-05	0.00E+00
Disposal	C4	1.49E-08	2.97E+00	-2.77943E-08	-2.17491E-05	0
Recycling	D	0.00E+00	0.00E+00	0	0.00	0
Total	75 YEARS (NA)	2.57E-03	2.84E+02	-1.76E-05	-1.40E-02	-1.40E-02
Total	1 YEAR (NA)	1.03E-03	2.70E+01	-4.88941E-06	-3.87E-03	-3.87E-03

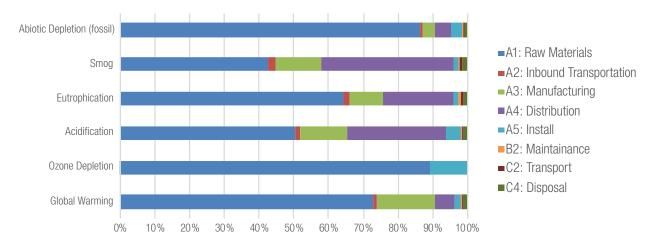
## Table 18: Outflows and Waste Categories for 1 m<sup>2</sup> of Accolade™ Plus

Rejuvenations™ with Diamond 10®	Outflows and Waste Categories	Hazardous Waste Disposed (HWD)	Non-Hazardous Waste Disposed (NHWD)	High Level Radioac- tive Waste Disposed (HLRW)	Intermediate Low Level Radioactive Waste (ILLRW)	Exported Energy, Electrical
Technology	UNITS	kg	kg	kg	kg	[MJ, LHV]
Production	A1-A3	1.00E-03	1.18E+01	-3.79E-06	-2.99E-03	0
Transport (NA)	A4	4.92E-08	2.83E+00	-4.69025E-08	-3.59452E-05	0
Transport (Asia)	A4	3.44E-08	1.60E-04	-1.13E-08	-9.20E-06	0
Install	А5	1.67E-08	2.94E+00	-3.37173E-08	-2.65803E-05	1.27E-02
Maintain	B2	1.48E-08	2.83E+00	-7.06651E-08	-5.67966E-05	0
Replace	B4	1.51E-03	3.90E+01	-5.99636E-06	-0.004724575	1.91E-02
Transport	C2	1.42E-08	2.83E+00	-2.6453E-08	-2.06996E-05	0
Disposal	C4	1.42E-08	2.83E+00	-2.6453E-08	-2.06996E-05	0
Recycling	D	0.00E+00	0.00E+00	0	0.00	0
Total	75 YEARS (NA)	2.51E-03	2.71E+02	-1.52E-05	-1.20E-02	-1.40E-02
Total	1 YEAR (NA)	1.00E-03	2.60E+01	-3.99757E-06	-3.15E-03	-3.87E-03

# 5.0 LCA Interpretation

Under the 75-year building service life assumption, product manufacturing (A1-A3) and recommended maintenance (B2) are the largest contributors to most impacts categories considered. The production of raw materials as shown in Figure 3, represents a substantial fraction of potential impact, even over the life of a building. The potential impact of floor maintenance adds up over time and are relevant contributors to the life cycle. Transportation of the flooring product from the manufacturing facility to the installation site (A4) is a relatively minor contributor to all impact categories. Replacement (B4) is a key contributor, because it represents the production, installation and disposal of replacement products needed to satisfy the 75-year building service. The PCR assumes that all flooring product have the same durability, however more durable products will have lower impact.

Figure 3. One-Year Life Cycle Impacts for Armstrong Flooring Heterogeneous Sheet with Diamond 10® Technology



### 6.0 Additional Environmental Information

# 6.1 Environment and Health During Manufacturing

All Armstrong Flooring manufacturing plants maintain an Environmental Management System (EMS) in accordance with ISO 14001 which includes continuous environmental performance targets. Manufacturing plants located outside of the United States including plants in China and Australia are third party certified to ISO 14001 and ISO 9001.

Additionally, Armstrong has a robust internal Quality Assurance process that is based on industry-accepted best practices and is led by a team of quality professionals who have been certified by the American Society for Quality. The process involves several hundred different measures made throughout the manufacturing processes.

# 6.2 Environment and Health During Installation and Use.

All Armstrong flooring products are tested and certified by FloorScore\* to comply with the requirements of the California Department of Public Health Standard for the Testing and Evaluation of VOC emissions (CDPH v1.2).

## 7.0 References

Armstrong Flooring (2018), Guaranteed Installation Systems (F-5061) manual.

CDPH. (2017) Standard Method for the Testing and Evaluation of Volatile Organic Chemical Emissions from Indoor Sources Using Environmental Chambers – v1.2.

ISO 9001 (2015): Quality Management Systems - Requirements.

ISO (2006) 14025: Environmental labels and declarations - Type III - environmental declarations - Principles and procedures.

ISO (2006) 14040: Environmental management – Life cycle assessment – Principles and framework.

ISO (2006) 14044: 2006 Environmental management – Life cycle a assessment – Requirements and quidelines.

ISO (2017) 21930: Sustainability in buildings and civil engineering works — Core rules for environmental product declarations of construction products and services.

European Standards. (2013) EN 15804+A1 Sustainability of construction works - Environmental product declarations - Core rules for the product category of construction products.

UL (2018) Product Category Rules for Building-Related products and Services in North America - Part A, v 3.2.

UL (2018) Product Category Rules for Building-Related Products and Service, Part B: Flooring EPD Requirements, v 2.0.

US EPA. (2012). Tool for the reduction and assessment of Chemical and other Environmental Impacts (TRACI) v 2.1.